14.0m 28.0m

Total squares 25.3sq

△4

__2





FLOORPLAN OPTIONS

All available ready-to-go floorplan options for this design can be viewed on the following pages, or visit www.burbank.com.au.

Facades available:

Arkley, Drysdale, Haring

Overall home width

Overall home length

20.99m

Garage	36.3m ²	3.9sq
Porch Alfresco	7.0m ²	0.8sq 1.1sq
Total	235.2m ²	25.3sq

Listed details based on Drysdale facade floorplan (illustrated)

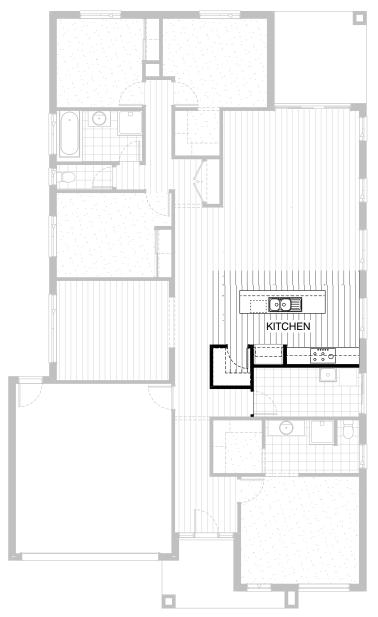
14.0m 28.0m

FLOORPLAN OPTIONS

△4

___2





KITCHEN OPTION STANDARD COLOUR BOARD

Provide Kitchen upgrade to include
Reducing W.I.P 100mm and add 90mm to Kitchen cabinetry
and 10mm into Refrigerator space.
Provide 1no. 900mm base cabinet,
1no. 300mm base cabinet,
1no. 632mm MW provision with pot drawer below,
1no. 450mm four drawer to island,
Provide 2no. 800mm overhead cabinets,
2no. 800mm base cabinets,
1no. 900mm underbench over with 900mm hotplate
1no. 900mm retractable rangehood concealed within carcass,
Laminated open shelf above refrigerator space.
Option contains standard specification

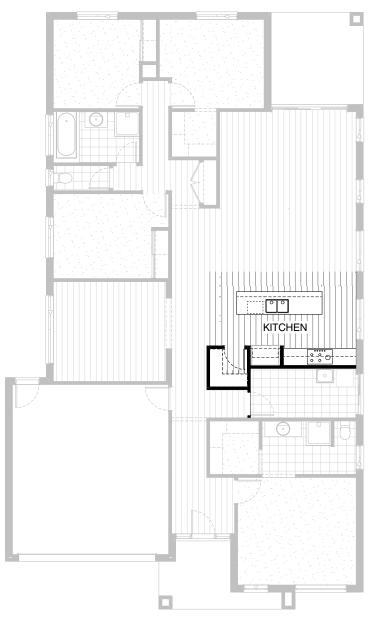
14.0m 28.0m

FLOORPLAN OPTIONS

△4







KITCHEN OPTION UPGRADE COLOUR BOARD

Provide Kitchen upgrade to include
Reducing W.I.P 100mm and add 90mm to Kitchen cabinetry
and 10mm into Refrigerator space.
Provide 1no. 900mm base cabinet,
1no. 300mm base cabinet,
1no. 632mm MW provision with pot drawer below,
1no. 450mm four drawer to island,
Provide 2no. 800mm overhead cabinets,
2no. 800mm base cabinets,
1no. 900mm underbench over with 900mm hotplate
1no. 900mm retractable rangehood concealed within carcass,
Laminated open shelf above refrigerator space.
Option provides upgrade specification

14.0m 28.0m

FLOORPLAN OPTIONS

△4







LAUNDRY OPTION STANDARD COLOUR BOARD

Provide Laundry Option with additional
400mm laminate broom cupboard,
1no. 450mm base cupboard,
2no. 900mm base cupboards,
1no. 450mm overhead cupboard,
2no. 900mm overhead cupboards with additional
tilled splashback and bench top to suit.
Option contains standard specification

14.0m 28.0m

FLOORPLAN OPTIONS

△4







LAUNDRY OPTION UPGRADE COLOUR BOARD

Provide Laundry Option with additional
400mm laminate broom cupboard,
1no. 450mm base cupboard,
2no. 900mm base cupboards,
1no. 450mm overhead cupboards
2no. 900mm overhead cupboards with additional
tiled splashback and bench top to suit.
Option provides upgrade specification

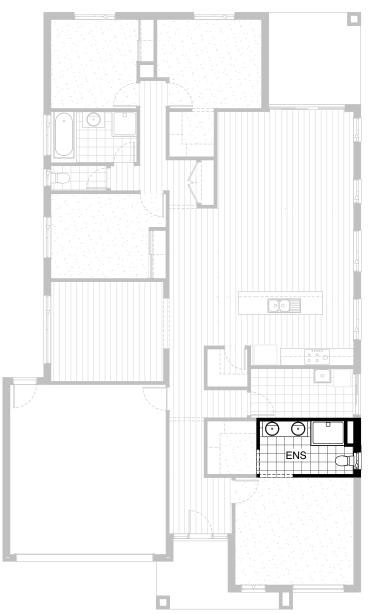
14.0m 28.0m

FLOORPLAN OPTIONS

△4







ENSUITE OPTION STANDARD COLOUR BOARD

Provide Ensuite Option with
1200mm x 900mm polymarble shower base I.L.0
900mm x 900mm polymarble shower base
Remove plaster nib wall between shower and WC.
Relocate WC and provide 1582mm wide vanity unit with
2no. basins I.L.0 1282mm wide vanity unit.
Provide 1027mm x 610mm sliding window
ILO 1800mm x 850mm sliding window
Option contains standard specification

14.0m 28.0m

FLOORPLAN OPTIONS

△4

__2





ENSUITE OPTION UPGRADE COLOUR BOARD

Provide Ensuite Option with
1500mm x 900mm tiled shower base with 300mm x 600mm
tiled niche I.L.O 900mm x 900mm polymarble shower base.
Remove plaster nib wall between shower and WC.
Relocate WC and provide 1582mm wide vanity unit with 2no. basins
I.L.O 1282mm wide vanity unit.
Provide 1027mm x 610mm sliding window
inlieu of 1800mm x 850mm sliding window.
Option provides upgrade specification

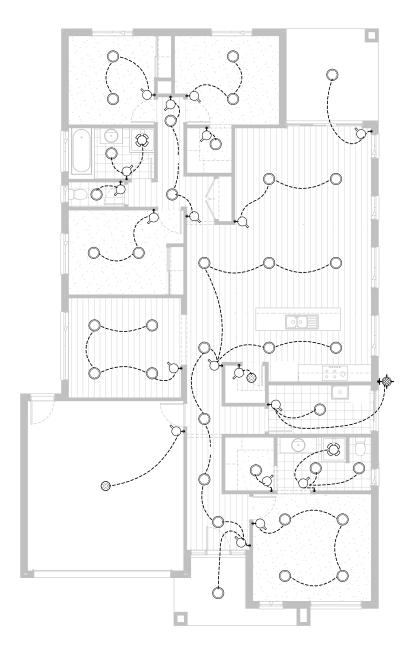
14.0m 28.0m

FLOORPLAN OPTIONS

△4







Option ELE-1

Provide LED lighting upgrade.